## ENERGETIC AND DYANMIC ANALYSIS OF MODERN AND ORIGINAL MASONRY BUILDINGS

## Claudiu-Sorin DRAGOMIR<sup>1,2</sup>, Alina CODITA<sup>3</sup>, Augustina-Sandina TRONAC<sup>1</sup>

<sup>1</sup>University of Agronomic Science and Veterinary Medicine, 59 Marasti Blvd, 011464, Bucharest, Romania, phone-fax: +4021 3183076, claudiu.dragomir@fifim.ro, augustina.tronac@yahoo.com <sup>2</sup>National Institute of Research and Development URBAN-INCERC&European Centre for Building Research, ECBR, 266 Pantelimon Road,021652, Bucharest, Romania, phone-fax: +4021 2550062, dragomircs@incerc2004.ro <sup>3</sup>University of Mechanics, 107 Bucharest Road, 200512, Craiova, Romania, phone/fax: +40251 54 37 39, alinacodita@yahoo.com

Corresponding author email: claudiu.dragomir@fifim.ro

#### Abstract

The paper aims to emphasize the performance of confined masonry with polymer grids comparing to masonry with steel reinforcement, in terms of energy consumption, strength and stiffness. In the state-of-the-art there are two known types of masonry. The first type is the original brickwork, composed of burnt soil brick units bonded together with lime mortar. The second type is made of ceramic bricks burnt up to the point of vitrification, using cement mortar. There are important differences between the two types of masonry, which confer them different properties. Masonry is reinforced in order to increase its resistance to seismic activity. Original masonry can be reinforced with non-metallic, polymer-based reinforcements, while the modern masonry is reinforced with steel reinforcements. Energy consumption needed to produce a building will be carried out by calculating the embedded caloric energy that includes phases of production and transportation of materials: bricks, mortars and reinforcements. An ergonomic calculation will indicate the mechanical work needed for the construction of the two compared situations: original and modern reinforced brickworks. Increased elasticity and strengthen to earthquake in these two reinforcement situations is shown by a dynamic and modal analysis of structure with adequate software. The analysis will be made on two models taking into account requirement of seismic design code on plane and vertical irregularity.

Key words: reinforced and confined masonry, polymeric grids, dynamic response, embedded energy.

### INTRODUCTION

Embedded energy is a concept that defines the total energy required to obtain a product, taking into account all stages of production, such as raw material extraction, transportation, manufacturing and commissioning work.

Recently, embedded energy has gained particular importance in respect to reducing the consumption of non-renewable resources in the context of concerns for environmental protection.

From an economic perspective, this concept covers the need to assess the cost of a construction, taking into account that the selling price of construction materials varies according to the manufacturing technology, trade margins and - in addition -the daily fluctuations of currency exchange rates.

Embedded energy is measured as the amount of non-renewable energy per unit of construction material, component or system. It is expressed in megajoules (MJ) or gigajoules (GJ) per unit weight (kg or tonnes) or area (m<sup>2</sup>). The process for the embedded energy calculation is complex and involves numerous data sources.

In the present paper we provide a unique study for Romania and Eastern Europe achieved in the conditions of centralized economy, when significant information was available on manufacturing technologies and energy quantities employed, and interest for energy saving was very high.

The study, conducted in the 80th years by the Institute for Building Materials Research and Design (ICPMC), has determined the total energy embedded in construction materials and products used across the entire manufacturing process, ranging from the raw material extraction to transporting the product to the site (without unloading).

To structure the research, the following were specified: a unique terminology aligned to the one used worldwide, a unique calculation of the caloric energy of conventional fuels, the yield of electricity and other basic parameters and a unified methodology for the analysis of energy consumption for each stage of all technological processes (Georgescu, 1979). In order to obtain a clearer and more complete information on all the energy involved in carrying out the construction, the indices corresponding to the articles in the inventory indicators C, Iz and Ts have been calculated. Their values resulted from multiplying the normalized specific consumption according to the standardized analysis (quantity of materials, half-finished goods and machine hours per unit of measurement) by the energy indices (Radu, 1980).

As a result, the following average values for the embedded energy of construction materials have been determined (Table 1):

0.			
Construction materials	Average embedded energy (MJ/m <sup>3</sup> )		
Ceramic products			
Porous bricks	4253		
Pressed solid bricks	4506		
Ceramic hollow bricks	5194		
Mortars			
Mortar M10 T	3278		
Mortar M25 T	2903		
Mortar M50 T	2287		
Mortar M100 T	2756		
Mortar M4 Z	3638		
Mortar M10 Z	1873		
Mortar M50 Z	2413		
Mortar M100 Z	2521		
Metal reinforcements			
Rebar	351792		
Welded meshes	353518		

Table 1. The energy embedded in construction materials (Radu, 1980)

### MATERIALS AND METHODS

### Energy embedded in masonry

As a building material, masonry has been used since ancient times as the key component for housing, together with wood and earth.

It is known that since the beginning of construction industry, builders have played an important role in the balance of constructive solutions. If the beginnings consisted mainly in stone masonry solutions for building constructions, today there is a large diversification and specialization in masonry materials.

In masonry, bricks occupy 85% of the total volume while mortar represents 15%. The total amount of primary energy required to achieve a cubic meter of masonry was obtained from the

sum of 85% of the embedded energy in bricks with the 15% of mortar energy.

# Energy embedded in confined masonry with welded meshes

To improve the performances of resistance, brickwork is reinforced by confinement (jacketing). Networks typically use thin steel bars or welded meshes.

In this study we refer to meshes R $\Phi$ 4, R $\Phi$ 6 and R $\Phi$ 8 (bars of 4, 6 and 8 mm diameter, welded at 10 cm, 15 cm and 20 cm equal distances respectively, across two perpendicular directions) (Figure 2); the specific weight is considered  $\gamma_{\text{STNB}}$ =78.5 kN/m<sup>3</sup>(Codita, 2011).

Since the lime found in the composition of mortar is known to attack the metal reinforcement by corroding it, for the reinforcing of

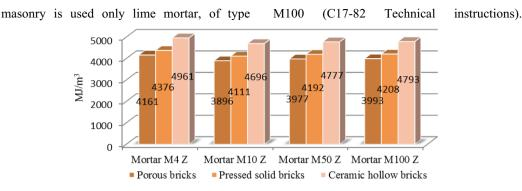


Figure 1. Energy embedded in various types of brick masonry and mortars

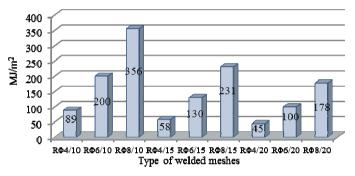


Figure 2.Energy embedded in welded meshes

The metal reinforcement is buried in a layer of 2,5 cm of cement mortar M100 T(Figure 1). The total volume per square meter of concrete

reinforced plaster is  $0.025 \text{ m}^3$ , and the energy embedded in the layer of plaster mortar M100 T is 69 MJ per m<sup>2</sup> (Figure 3).

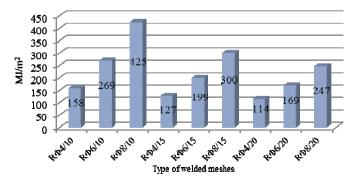


Figure 3. Energy embedded in the reinforced plaster

### **Polymer reinforcement**

As polymer reinforcement three types of grills are used, which are manufactured according to the license held by Tensar International Limited: RG 20, RG 30 and RG 40 (Sofronie, 1995).

Since the TENSAR manufacturer considers the quantity of energy embedded in the polymer grids used in this study to be a trade secret, we have relied on values from other sources (Figure 4). The article "Earth Reinforcement and Soil Structures" by Colin JFP Jones (Colin, 1996), provides information on the amount of energy contained in a tone of high-density polyethylene, but as a membrane (sheet). According to this source, the amount of energy is 84 GJ/tonne or 84 MJ/kg. In order to better represent the manufacturing process, we have added an arbitrary 50% amount of energy, which accounts for punching and stretching (Sofronie, 2004).

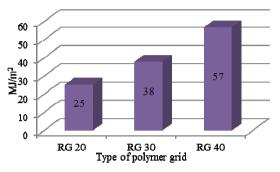


Figure 4. Energy embedded in polymer grid

# Energy embedded in masonry confined with polymer grids

Confining with polymer grids is increases the bearing capacity of masonry, by creating a three-dimensional effect. The confinement is applied only on the outer surfaces of masonry and must be fully closed.

The mortar can be lime without cement or lime-cement. A small quantity of cement is needed because in this composite the mortar plays the role of a matrix involved in transferring the stress from the reinforcement to the masonry (only synthetic reinforcement is responsible for the resistance of jacketing).

The minimum thickness of plaster is 18 to 20 mm and can reach up to 30 mm in normal conditions. Thicker plasters increase the weight and raise the cost of construction; besides that, they reduce the interaction between masonry and confinement (Figure 5). One  $m^2$  of plaster requires 0,02 m<sup>3</sup> of mortar.

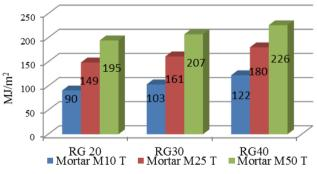


Figure 5. Energy embedded in plaster reinforced with polymer grids

### **RESULTS AND DISCUSSIONS**

Comparative study of embedded energy and seismic response of structures with masonry walls

To model masonry structures, simple and confined, four models have been selected,

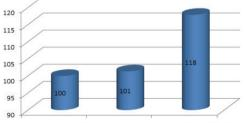
having the same irregular shape in plan, but with different height regimes (Dragomir, 2012). A comparative study was conducted for a concrete frame structure with brick panels in three structural variants: simple masonry, reinforced masonry at 4 joints, and reinforced at 4 joints and confined with polymer grids (Dragomir, 2009). The table below shows the values calculated for the energy content of

perimeter masonry panels (Table 2):

Height	Masonry (MJ)	Reinforced masonry in joints (MJ)	Reinforced and confined masonry (MJ)
P+3	545356	552716	642988
P+5	818034	829074	964482
P+7	1090712	1105432	1285976
P+9	1363390	1381790	1625870

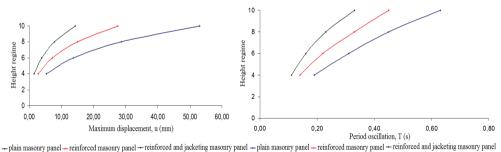
Table 2. Energy content embedded in masonry panels

The final values submitted in the table are influenced by parameters such as: type of bricks (pressed solid bricks), polymeric grids (RG40 for example), plaster mortar (M50 T for confinement and M100Z for masonry) masonry panel thickness (0 30m) and height regime.



Plain masonry Reinforced masonry Confined masonry

Figure 6. Percentage variation of the energy embedded in the three types of masonry







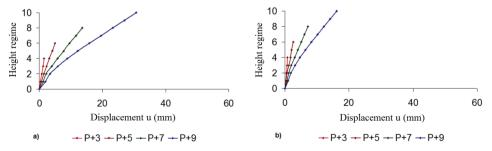


Figure 8. Recorded seismic response of considered masonry types: a) simple masonry, b) reinforced masonry in joints with polymer grids

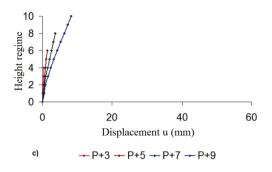


Figure 8. Recorded seismic response of considered masonry types: c) reinforced and confined masonry with polymer grids

The results shown in Figure 6-8 demonstrate the efficiency of polymer grid reinforcements in masonry joints and the influence of polymer grids confinement on masonry walls.

### CONCLUSIONS

By comparative energy calculation, the investment required for the development of masonry and confined masonry buildings has been indirectly revealed. According to calculations, RG grid polymeric jacketing is more economical in terms of embedded energy when compared to welded meshes.

The fundamental values of oscillation periods, the displacement values in the nodes of the modelled structures and the upper deformations for each structure have been determined.

In all the considered cases the effectiveness of joints reinforcement as well as of the

confinement with polymer grids of masonry panels has been demonstrated.

In conclusion, through the two aspects presented, the energy one and the structural one, the present work has met its objective, to provide a study on the influence of energy embedded in masonry buildings on its structural response.

#### REFERENCES

Codita. A., 2011, The Performances of the Reinforcement Procedures with Polymeric Grids of

Brick Masonries, doctoral thesis, Technical University of Civil Engineering in Bucharest 2011.

Colin, J., 1996, Earth Reinforcement and Soil Structures, Colin, J., Telford, T., American Society of Civil Engineers, 1996.

Dragomir, C.S., Raspunsul dinamic al cladirilor civile iregulare, Editura Noua, 2012.

Dragomir, C.S., Building Materials and Building Technology to Preserve the Built Heritage, vol.2,

Chapter 8 - Numerical modeling: The behavior of masonry buildings under seismic actions, pages 417-438, 2009 WTA Publications, Edited by Luc Schueremans, ISBN 978-3-937066-14-1, ISSN 0947-6830.

Georgescu, N. et al., 1979.,,Aspecte metodologice ale stabilirii conținutului total de energie înglobată în materialele și produsele folosite în construcții", Construcții, nr. 9/1979, pp.26-30.

Radu, A. et al., 1980, "Contribuții la stabilirea consumului de energie în sectorul de construcții", Construcții, nr. 10/1980, pp.3-9.

Sofronie, R. Manual RichterGard. TOTAL Publishing, Bucureşti 2004

Sofronie, R., Feodorov, V., 1995, Method of antiseismic reinforcement of masonry works. Romanian Patent Office RO 112373 B1, Bucharest 1995.

Technical instructions concerning the composition and preparation of masonry mortar and grout, indicative C17.